Reciprocity and Public Opposition to Foreign Direct Investment

ADAM S. CHILTON, HELEN V. MILNER AND DUSTIN TINGLEY*

Prior international political economy public opinion research has primarily examined how economic and socio-cultural factors shape individuals' views on the flows of goods, people and capital. This research has largely ignored whether individuals also care about rewarding or punishing foreign countries for their policies on these issues. We tested this possibility by administering a series of conjoint and traditional survey experiments in the United States and China that examined how reciprocity influences opposition to foreign acquisitions of domestic companies. We find that reciprocity is an important determinant of public opinion on the regulation of foreign investments. This suggests the need to consider the policies that other countries adopt when trying to explain public attitudes toward global economic integration.

Keywords: international political economy; foreign direct investment; mergers & acquisitions; reciprocity; public opinion; survey experiments

In 2016, populist movements swept across the globe. Most prominently, the United Kingdom voted to leave the European Union and the United States elected Donald Trump president. Although there are certainly many reasons for these outcomes, the success of these populist campaigns have been seen, at least in part, as a rejection of global economic integration. One argument that was repeatedly used as a justification for rejecting integration is that other countries are behaving unfairly, and, as a result, that new restrictions are needed on the flows of people, goods and capital. For example, Donald Trump repeatedly argued on the campaign trail that retaliations against China are needed because its trade and investment practices are unfair. In other words, Trump not only tried to appeal to voters by arguing that new restrictions on trade and investments from China may improve their economic prospects, but also that reciprocity requires them.

Although a growing body of international political economy (IPE) scholarship has studied why individuals form preferences toward trade, immigration and international investment, this literature has largely ignored whether the policies other countries adopt influence individual attitudes. Instead, this literature has primarily examined how economic and socio-cultural

^{*} University of Chicago Law School (email: adamchilton@uchicago.edu); Woodrow Wilson School of Public and International Affairs, Princeton University (email: hmilner@princeton.edu); Department of Government, Harvard University (email: dtingley@gov.harvard.edu). We thank Torben Behmer, Benjamin Cohen, Lisa Fan, Lida Liu and Xuanzhong Wang for research assistance. We also thank Todd Henderson, Joshua Kertzer Steven Laio, Lucas Linsi, Saul Levmore, and Lisa McKay for their helpful comments. This project also benefited from feedback given at the European Association for Law and Economics 2015 conference, the Shanghai Jiao Tong University and University of Chicago 2015 Securities Law Forum, the Midwest Political Science Association 2015 conference, the Political Economy of International Organizations 2016 conference, the 2016 Conference on Empirical Legal Studies and a workshop presentation at the University of California San Diego. Data replication files are available in Havard Dataverse at: https://dx.doi.org/10.7910/DVN/NN9KZT and online appendices at https://doi.org/10.1017/S0007123417000552

¹ See, e.g., Beinhocker 2016.

factors affect public opinion.² For example, one strand of this scholarship has found that economic factors – like an individual's skill set, employment sector or asset holdings – are often highly correlated with views on trade and immigration.³ Another strand has found that socio-cultural factors – such as nationalism, outgroup resentment and cosmopolitanism – are also highly correlated with views on these topics.⁴ Little research, however, has examined the extent to which the desire for reciprocity influences views on IPE.⁵

In this article, we provide evidence that reciprocity is an important determinant of public opinion in one area of IPE: the regulation of foreign direct investment (FDI). Reciprocity, in this area, is the idea that policy makers can encourage other countries to open their markets to investments by permitting or restricting FDI. Government officials understand this concept. For example, former Secretary of Commerce Elliot Richardson explained that it is important for the United States to welcome FDI because '[i]t is patently impossible to open doors for American business abroad while we slam shut the doors to foreign business in our own country'. Not only are government officials aware of the importance of reciprocity, it has driven the adoption of US policies on FDI: the United States' process for regulating foreign investment emerged from concerns about the influx of FDI from Japan at a time when it maintained policies that denied reciprocal market access.

But despite the ample evidence that reciprocity has been a major driver of FDI policy in the United States and other countries, it has received little theoretical attention from IPE scholarship. Over the last two decades, a growing body of IPE research has sought to understand why countries regulate FDI.⁸ Given that a major finding of that literature is that regulations on inward FDI are based on domestic political considerations, it is not surprising that a related line of scholarship has emerged studying the determinants of public support for inward FDI flows.⁹ These studies have focused, however, on using public opinion data and surveys to evaluate how skills and economic position influence individual support for inward foreign investment.

To our knowledge, scholars have not yet evaluated whether reciprocity influences public support for restrictions on FDI flows. But there are good reasons to believe that it would. For one, foundational research in international relations has long theorized that reciprocity can play an important role in international affairs in inducing co-operative behavior. This logic may lead individuals to believe reciprocity is important to ensuring that foreign governments provide access to their markets. Alternatively, recent research has shown that reciprocity can be an important driver of individual foreign policy preferences. This research has built, in part, on findings from psychology and behavioral economics suggesting that individuals care deeply about fairness, and thus are likely to respond positively to others who behave co-operatively and to punish those who behave unfairly. This suggests that an important driver of individual support for foreign investments may be whether the potential investments are from countries

² Hellwig 2014, 2–3.

³ Rho and Tomz 2017; Scheve and Slaughter 2001a; Scheve and Slaughter 2001b.

⁴ Citrin et al. 1997; Lü, Scheve, and Slaughter 2012; Mansfield and Mutz 2009; Margalit 2012.

⁵ But see Bechtel and Scheve 2013; Jensen and Shin 2014.

⁶ Richardson 1989, 282.

⁷ Kang 1997; Milhaupt 2008; Prestowitz 1988.

⁸ For a review of this scholarship, see Pandya (2016), 459–60.

⁹ Jensen and Lindstädt 2013; Kaya and Walker 2012; Linsi 2016; Pandya 2010; Pandya 2014b; Scheve and Slaughter 2004; Zhu 2015.

¹⁰ E.g., Axelrod 1984; Keohane 1984.

¹¹ Brewer et al. 2004; Kertzer et al. 2014; Kertzer and Rathbun 2015.

that allow reciprocal investments. In other words, people might not only care about how the investment could affect their economic or physical security, but also whether they think that allowing it is fair.

In order to evaluate the effect of reciprocity on public opinion toward inward FDI, we fielded a series of survey experiments in the United States and China. We conducted two experiments to both a nationally representative sample of 2,010 adults in the United States and a stratified sample of 1,659 adults in China, and performed a third follow-up experiment to a sample of 838 respondents recruited through Amazon's Mechanical Turk service. Our primary experiment used a conjoint design that allowed us to directly compare the relative influence of reciprocity and a number of factors previously theorized to drive opposition to foreign investments. This experiment asked respondents whether the government should block a series of hypothetical acquisitions of domestic firms by foreign companies. Our second and third experiments focused on positive and negative reciprocity by asking respondents how they thought their government should respond to one of several changes that a foreign country could make to its inward investment policies.

The results of these experiments suggest that reciprocity is an important determinant of public opinion on the regulation of foreign investments. In both the United States and China, respondents were consistently more likely to oppose foreign acquisitions when the foreign firm's home country did not provide reciprocal market access. More specifically, in our conjoint experiment, American respondents were 16 percentage points – and Chinese respondents were 19 percentage points – more likely to oppose a potential acquisition when the foreign firm's home country prohibited market access. We also found suggestive evidence that respondents may be more supportive of punishing negative reciprocity than they were of rewarding positive reciprocity.

BACKGROUND

Reciprocity and the Regulation of FDI

China has recently made the importance of reciprocity to FDI policy a salient issue. Despite being one of the largest sources of outward FDI, ¹² China heavily restricts inward FDI. Data compiled by the Organisation for Economic Co-operation and Development (OECD) suggests that China has more restrictions on inward FDI than any other OECD or other major emerging economies such as Brazil, Russia, and India. ¹³ This lack of reciprocity in FDI policy has emerged as a major source of friction between China and other countries. A 2016 Brookings Institution report even argued that the 'lack of reciprocity between China's investment openness and the US system is the most worrisome of the trends' in investment between the two countries. ¹⁴

This concern over a lack of reciprocity is not new; China simply provides the most recent example of this phenomenon. Concerns over reciprocity have long been identified as a major driver of investment policy in the United States and other countries. ¹⁵ For example, the restrictions that the United States places on foreign investments were developed in the 1980s in

¹² Sauvant and Nolan 2015.

¹³ These data are available at http://www.oecd.org/investment/fdiindex.htm, accessed 25 May 2016.

¹⁴ Dollar 2016, 18.

¹⁵ Although we focus on the United States, reciprocity is also an important driver of investment policies in other countries. For example, during the takeover of the British candy company Rowntree by the Swiss company Nestlé in 1988, there was a debate in the House of Commons on the significance of the lack of reciprocity that Switzerland provided to investors from the UK, http://hansard.millbanksystems.com/commons/1988/jun/08/rowntree-plc#column_850, accessed 25 May 2016.

response to apprehensions over the rise of investment from Japan when it was not open to reciprocal investments from America. ¹⁶ As one scholar wrote, 'the largest underlying cause of friction over Japanese FDI in the 1980s was the perception that, while the United States was wide open to Japanese investment and imports, US firms faced substantial barriers to investment and trade in Japan'. ¹⁷

There have even been proposals to base US investment policies explicitly on the principle of reciprocity. For example, Prestowitz argued that the United States should restructure regulations on foreign investments to give foreign firms only the access and protections that their home countries provided to American firms. A bill enshrining this proposal has been repeatedly introduced in the US Congress, and US policy toward some industries has explicitly incorporated reciprocity requirements.

IPE Scholarship on the Regulation of FDI

Despite the evidence that reciprocity influences the regulation of FDI, it has not been a major topic of IPE research. Over the last two decades, a growing body of scholarship has examined the regulations that countries place on FDI flows.²¹ More specifically, this literature has studied why countries either adopt policies to encourage inward FDI flows – like providing tax holidays – or policies to restrict inward FDI flows – like restricting foreign acquisitions of domestic firms.²²

These articles have primarily examined the economic and non-economic factors that influence whether countries encourage or restrict inward FDI. For example, Pandya argued that democracies adopt fewer restrictions on inward FDI because the general public favors these policies due to their positive effect on wages. According to Pandya, autocratic regimes, however, are less willing to liberalize because they are more responsive to the preferences of local firms that want to prevent competitors from entering their market. In related research, Owen argued that labor unions opposed to inward FDI use their political power to block it in their industries. To support this argument, Owen presented evidence from nineteen developed countries suggesting that high unionization rates are associated with greater restrictions on inward FDI. Other studies have examined whether restrictions on inward FDI are based on security considerations. Graham and Marchick reviewed controversial attempts by foreign firms to acquire American companies and concluded that, although those opposed to acquisitions often invoked national security concerns, their motivations were primarily economic. Security concerns, their motivations were primarily economic.

- 16 Kang 1997; Prestowitz 1988.
- ¹⁷ Milhaupt 2008, 7.
- ¹⁸ Prestowitz 1988.
- ¹⁹ See *Investment Policy Must be based on Reciprocity*, 12 March 1991 (Statement of Tom Campbell, member of Congress from California).
 - ²⁰ Graham and Krugman 1995, 123.
- ²¹ See Crystal 1998; Crystal 2003; Crystal 2009; Graham and Krugman 1995; Graham and Marchick 2006; Jensen et al. 2014; Kang 1997; Li and Resnick 2003; Meunier 2014; Owen 2013; Owen 2015; Pandya 2010; Pandya 2014a; Pandya 2014b; Pinto 2013; Pinto and Pinto 2008.
- ²² It is worth noting that there is a great deal of IPE research on other topics, including: the factors that make countries more likely to receive increased FDI flows (e.g., Büthe and Milner 2008; Pandya 2010), the role that political institutions play in attracting FDI (e.g., Jensen 2003; Jensen 2008; Li and Resnick 2003), and FDI's effect on economic growth and development (e.g., Aitken and Harrison 1999; Bornschier, Chase-Dunn, and Rubinson 1978; Jackman 1982).
 - ²³ Pandya 2014a.
 - ²⁴ Owen 2013; Owen 2015.
 - ²⁵ Graham and Marchick 2006.

These studies have primarily used observational data, but a few studies have examined the determinants of individual attitudes toward FDI.²⁶ For instance, Scheve and Slaughter found that British workers in high-FDI industries perceived themselves as having less job security.²⁷ In another study, Pandya used public opinion data from eighteen Latin American countries to show that individual preferences toward FDI are a function of its distributional effects on income.²⁸ Relatedly, Kaya and Walker analyzed public opinion data from thirty-two countries and found that respondents who had completed higher education or were employed in the private sector were less likely to think that large multinational corporations hurt local business.²⁹ Additionally, two recent working papers have used survey experiments to explore attitudes toward FDI. Jensen and Lindstädt conducted surveys in the United States and the United Kingdom to examine public support for FDI. They found, among other things, that the home country of the foreign investment is a major determinant of levels of opposition.³⁰ Zhu found that Chinese attitudes toward investment in high-skilled and low-skilled sectors differ, and that individual characteristics are an important predictor of attitudes toward both types of FDI.³¹

Although this body of literature has gone a long way toward explaining why countries may either encourage or restrict FDI, only a handful of articles have considered how reciprocity influences FDI policies. For example, Crystal argued that one reason American firms have not lobbied hard for the US government to restrict FDI flows is that these firms profit from other governments not restricting inward investments.³² Additionally, Tingley et al. found that one factor that predicts which attempted acquisitions of American companies by Chinese firms are met with political opposition is whether China restricts investments in the same industries.³³

Why Reciprocity May Influence Public Opinion on FDI

Although reciprocity has not played a major role in scholarship on the regulation of FDI, scholars have long understood that reciprocity plays an important role in international relations.³⁴ Perhaps most notably, Keohane argued that reciprocity is fundamental for explaining state behavior because it can allow 'cooperation to emerge in a situation of anarchy'.³⁵ The basic reason is that, even without hierarchical power structures, states can influence the actions of other states by reciprocally punishing or rewarding them.

Reciprocity has not only been used to explain international relations generally, but also specific areas of IR scholarship. For instance, reciprocity is a critical part of international trade policy. Indeed, scholars have argued that reciprocity has driven US trade policy since WWII. Turther research has also shown that reciprocity plays an important role in security policy. Boldstein and Freeman argued that the interactions between the United States, the Soviet Union and China

```
<sup>26</sup> For a review of this literature, see Pandya (2016), 458.
```

²⁷ Scheve and Slaughter 2004.

²⁸ Pandya 2010.

²⁹ Kaya and Walker 2012.

³⁰ Jensen and Lindstädt 2013.

³¹ Zhu 2015.

³² Crystal 1998.

³³ Tingley et al. 2015.

³⁴ See, e.g., Axelrod 1984; Dixon 1986; Goldstein and Pevehouse 1997; Keohane 1984; Koremenos, Lipson, and Snidal 2001; Richardson, Kegley, and Agnew 1981; van Wyk and Radloff 1993; Ward 1981.

³⁵ Keohane 1986, 27.

³⁶ Bagwell and Staiger 2002.

³⁷ E.g., Gilligan 1997.

³⁸ Goldstein et al. 2001; Moore and Lanoue 2003.

during the Cold War can be best explained in terms of strategic reciprocity.³⁹ In another example, Morrow found that reciprocity largely explains compliance with the laws of war.⁴⁰

Scholars have only recently begun to examine whether reciprocity might influence individual attitudes about international relations. Some research is informed by standard rational choice accounts of reciprocity's role in conditional co-operation. Other research has built on findings from psychology and behavioral economics showing that individual behavior may deviate from traditional rational choice models. One of these deviations is that, even when they have to forgo individual gains to do so, concern for equality and fairness may lead individuals to reward or punish others for 'pro-self' behavior. For example, individuals playing an ultimatum game in a lab may reject offers they view as unfair even though it means leaving money on the table. Although this line of scholarship has suggested that people may forgo individual gains to reward altruistic behavior, '[t]here also seems to be an emerging consensus that the propensity to punish harmful behavior is stronger than the propensity to reward friendly behavior'.

Drawing on these insights, a handful of articles have tested whether concerns about reciprocity influence foreign policy preferences. Extract et al., for instance, studied how moral sentiments influence views on foreign policy and found that beliefs about fairness and reciprocity are a particularly important predictor of attitudes toward international relations generally. Similarly, Kertzer and Rathbun found that fairness concerns influence how participants in the lab behave in scenarios developed based on bargaining situations central to IR theory. Additionally, both Tingley and Tomz, and Bechtel and Scheve found that reciprocity could affect attitudes toward climate change policy, and Chilton found evidence indicating that reciprocity influences public support for complying with international legal obligations during interstate conflicts.

To our knowledge, previous public opinion research on individual support for investment flows has not directly tested whether the general public is concerned about reciprocity. The recent research on the role of reciprocity on foreign policy preferences, however, suggests that the policies other countries adopt should directly influence whether individuals are supportive of allowing foreign investments. In other words, even though at least some research has suggested that outward FDI decreases domestic wages and employment levels, 49 concern for fairness should make individuals want to punish countries that do not allow their own country's firms to enter their markets. This research also suggests that the desire to punish foreign countries for denying market access should be stronger than the desire to reward foreign countries for opening their markets.

EMPIRICAL APPROACH

Research Method

For a combination of substantive and methodological reasons, we chose to use survey experiments to research the relationship between reciprocity and support for restrictions on

- ³⁹ Goldstein and Freeman 1990.
- ⁴⁰ Morrow 2014.
- ⁴¹ Tingley and Tomz 2014.
- ⁴² For a discussion of the relevant literature, see Kertzer and Rathbun (2015).
- 43 Rabin 2002
- ⁴⁴ Fehr and Gächter 2000.
- ⁴⁵ Bechtel and Scheve 2013; Brewer et al. 2004; Chilton 2015; Kertzer et al. 2014; Kertzer and Rathbun 2015; Tingley and Tomz 2014.
 - 46 Kertzer and Rathbun 2015.
 - ⁴⁷ Bechtel and Scheve 2013; Tingley and Tomz 2014.
 - ⁴⁸ Chilton 2015.
 - ⁴⁹ Blomström, Fors, and Lipsey 1997.

FDI. The first substantive reason is the strong relationship between democratic regimes and FDI flows. Existing evidence indicates that democracies attract more inward FDI⁵⁰ and impose fewer restrictions on inward FDI.⁵¹ Since democracies are responsive to the concerns of the electorate, understanding whether the public cares about reciprocity is important for understanding how reciprocity influences FDI policy. Secondly, the returns on investments made by foreign multinational corporations are affected by how the public perceives a firm's legitimacy.⁵² Understanding the sources of opposition to foreign investments is thus important for understanding investment patterns. Finally, despite the fact that a substantial body of research has examined public opinion regarding various international flows – like the flow of goods,⁵³ foreign aid⁵⁴ and people across borders⁵⁵ – there has been comparatively little research on public attitudes toward FDI flows.⁵⁶ Using survey experiments allows us to bring FDI flows into the discussion of public opinion on IPE more generally.

There are also two methodological reasons that survey experiments are an appealing way to study the relationship between reciprocity and support for restrictions on FDI. First, since reciprocity likely correlates strongly with other factors that drive opposition to FDI, it is difficult to isolate the effect of reciprocity on opposition to FDI using observational methods. For example, there has been opposition to the surge in inward FDI from China in the United States⁵⁷ and in Europe, ⁵⁸ but that surge happened at the same time that those economies experienced downturns. Using observational data, it is thus difficult to tell how much of the opposition is due to resentment that China heavily restricts inward FDI flows and how much is due to the perception that Chinese firms are taking advantage of a weak economy.⁵⁹ Using survey experiments, however, it is possible to estimate the effect of reciprocity on opposition to inward FDI flows by varying levels of reciprocal market access while holding other features of the transaction constant. Secondly, there are ways to design survey experiments - like the conjoint design we use – that make it possible to simultaneously test the effects of many treatments. Although our primary interest is the effect of reciprocity, as we discuss below, a number of other factors have also been hypothesized as driving opposition to FDI.⁶⁰ Our research design allows us to estimate the relative effect of reciprocity compared to other features of foreign investments that may drive political opposition.

There are, of course, limitations to using survey experiments to study the influence of reciprocity on public opinion. For example, if a survey experiment asks participants about their reactions to foreign countries' policies based on a reported static state of affairs (for example, 'country X has recently opened/restricted market access'), it may not accurately capture the temporal component of reciprocity. That is, in this case, reciprocity is about individual attitudes evolving in response to changes in policy over time, not reporting their current position after

```
<sup>50</sup> Jensen 2003; Jensen 2008.
```

⁵¹ Pandya 2014a.

⁵² Kaya and Walker 2012.

⁵³ E.g., Hainmueller and Hiscox 2006.

⁵⁴ E.g., Milner and Tingley 2013.

⁵⁵ E.g., Hainmueller and Hiscox 2010.

⁵⁶ But see Jensen and Lindstädt 2013.

⁵⁷ Tingley et al. 2015.

⁵⁸ Meunier 2014.

⁵⁹ For instance, Jensen and Lindstädt (2013) found that public support for inward FDI was heavily influenced by what country a proposed investment came from (i.e., Americans were less supportive of investment from China than other countries). Experimental designs make it possible to further explore whether concerns about reciprocity partially explain this result.

⁶⁰ See Jensen and Lindstädt 2013; Tingley et al. 2015.

being informed of news. This may bias survey experiments towards finding an effect by failing to capture the ways in which the evolution of policy over time may attenuate reactions. Also, survey experiments largely have research designs that rely on stated preferences. Respondents may respond strongly in a survey, but not hold their view strongly enough to translate it into action.⁶¹

Case Selection

We focused on one type of foreign investment, mergers and acquisitions (M&As),⁶² in part because we believe that focusing on a specific type of investment is likely to generate more concrete views than simply asking respondents about attitudes towards foreign investments generally. Given our decision to focus on a specific type of investment, we chose to focus on M&As because we believe they are more likely to generate political opposition. Moreover, prior observational research has examined factors that influence political opposition to M&As,⁶³ which provides us with alternative hypotheses to test.

We fielded our survey in the United States and China for three reasons. First, these two countries are the world's two largest recipients of inward FDI. Hos these are the two countries in which it is arguably most important to understand opposition to foreign investment. Secondly, the United States is a democratic country that has relatively low barriers to foreign FDI, whereas China is an autocratic country that has relatively high barriers to foreign FDI. Since prior research has consistently found differences in openness to FDI between democratic and autocratic countries, examining the United States and China allows us to test whether our findings are consistent across both regime types. Thirdly, since the United States and China have spent years negotiating a Bilateral Investment Treaty that would increase the reciprocal protections afforded to foreign investors, esearch on public opinion in these two countries has the potential to influence an important current policy debate.

Alternative Determinants of Support for FDI

Although our principle focus is on reciprocity, other factors may influence opposition to foreign acquisitions of domestic firms. As a result, we also tested other factors that have been shown to drive opposition to FDI.

First, we examined the effect of the *Country* of origin of the foreign firm. Previous research has found that public attitudes towards a range of international economic activities change based on the foreign countries involved. For example, Jensen and Lindstädt found that American respondents' openness to foreign investments depended on those investments' country of origin. Relatedly, both Strezhnev and Umaña, Brenauer, and Spilker found that support for preferential trade agreements changed based on whether the country was a democracy or autocracy. Finally, Li and Vashchilko showed that bilateral FDI flows were affected by

⁶¹ It is worth noting that a body of scholarship has suggested that public opinion is an important driver of globalization policy (Kono 2008; Scheve and Slaughter 2007).

⁶² There are two basic types of FDI: M&As and 'Greenfield' investments. M&A investments acquire existing ventures, while Greenfield investments start new ones.

⁶³ Tingley et al. 2015.

⁶⁴ Feldman 2015.

⁶⁵ Pandya 2016.

⁶⁶ Hao 2015.

⁶⁷ Jensen and Lindstädt 2013.

⁶⁸ Strezhnev 2013; Umaña, Brenauer, and Spilker 2015.

national security concerns.⁶⁹ We thus tested whether opposition to foreign acquisitions of domestic companies changes based on whether the foreign firm was from China, Japan or Saudi Arabia;⁷⁰ whether a country is democratic or not; or whether a country is a security or economic threat.

Secondly, we examined the effect of the type of *Ownership* of the foreign firm. Previous research has suggested that American politicians are more likely to oppose foreign investments from state-owned enterprises.⁷¹ This is perhaps because acquisitions by state-owned enterprises are more likely to be viewed as negatively affecting economic or national security.⁷² As a result, we tested whether opposition towards foreign acquisitions of domestic companies changes based on whether the foreign firm was 'privately owned' or 'government owned'.

Thirdly, we examined the effect of the domestic firm being in an industry that is sensitive for national security reasons. The primary way that a foreign acquisition of an American company can legally be blocked in the United States under a review process that regulates foreign investments is if the transaction poses a risk to national security. Moreover, previous research has shown that American politicians are more likely to oppose specific transactions when the target firm is in an industry that is important to national security. We therefore tested whether opposition towards foreign acquisitions of domestic companies changes based on whether the foreign firm was in an industry that posed a 'low' or 'high' risk to national security.

Fourthly, we examined the effect of the *Firm Size* of the target firm. It would be reasonable to believe that opposition to foreign acquisitions would be higher for large target firms with national profiles. This could be the case, for example, if those firms are seen to be particularly important for the country's economic security or national identity. Relatedly, previous research has shown that American politicians are more likely to block specific transactions when the target firm has a value of over \$200 million.⁷⁵ We therefore tested whether opposition towards foreign acquisitions of domestic companies changes based on whether the target firm was a 'small company based in your area' or a 'large Fortune 500 company'.

Finally, we examined the effect of the target firm's industry being in *Economic Distress*. It has been theorized that opposition to foreign acquisitions of domestic firms is likely to be greater when the domestic firm has experienced an economic downturn relative to the rest of the country. Moreover, research has shown that American officials have blocked transactions when the targeted firms are in industries experiencing economic distress and high rates of unemployment. We therefore tested whether opposition towards foreign acquisitions of domestic companies changes based on whether the target firm is in an industry that has 'lower' or 'higher' rates of unemployment than the national average.

⁶⁹ Li and Vashchilko 2010.

⁷⁰ These three countries were selected for two reasons. First, foreign acquisitions from these countries have generated opposition in the United States (Tingley et al. 2015). Secondly, attitudes towards these countries have previously been examined in research on foreign investment (Jensen and Lindstädt 2013).

⁷¹ Tingley et al. 2015.

⁷² Krugman 1994.

⁷³ Zaring 2010.

⁷⁴ Tingley et al. 2015.

⁷⁵ Tingely et al. 2015.

⁷⁶ Crystal 2003.

⁷⁷ Kang 1997; Tingley et al. 2015.

PRIMARY EXPERIMENT

Subject Recruitment

Our primary experiment was conducted using an online survey administered to respondents recruited by Survey Sampling International (SSI). SSI conducts surveys for corporate and academic research in over 100 countries. We first administered our experiment to a sample of 2,010 adults from the United States. This sample was nationally representative of the adult population of Americans based on gender, age, ethnicity and census region. We subsequently administered our experiment to a sample of 1,659 adults from China that was stratified to reflect the Chinese population's gender, age and region. The surveys were administered two weeks apart in February 2015. 78

Survey Design

Our primary experiment used a conjoint design. Conjoint analysis is a marketing tool that has recently started to be used in political science.⁷⁹ It presents respondents with a profile or vignette in which multiple attributes are randomly and independently varied. For example, respondents may be presented with the biography of a hypothetical political candidate where characteristics like the candidate's age, gender, profession, political positions and party identification are randomly varied. The respondents would then be asked to evaluate several profiles or vignettes, and each time they would be presented with a different combination of attributes. This conjoint design makes it possible to then estimate the relative effect of each characteristic on the respondents' answers.

Conjoint analysis offers several advantages. First, it improves causal inference because it is possible to identify the effect of factors on individual preferences without making functional form assumptions. Secondly, conjoint analysis allows researchers to test many different hypotheses in a single research design. Thirdly, it enhances realism by asking respondents to evaluate choices with multiple pieces of information, unlike traditional designs, which attempt to isolate preferences along a single dimension. Fourthly, conjoint analysis asks respondents to register a single behavioral outcome – like supporting or opposing a given policy – which makes it possible to evaluate the relative explanatory power of multiple theories. Fifthly, conjoint designs give respondents multiple reasons to justify any policy decision. Sixthly, conjoint analysis is an excellent way to evaluate policy designs because it makes it possible to predict which components of various policies are likely to have the most support. Finally, recent research has suggested that the realistic properties of conjoint analysis result in high degrees of external validity. Figure 1.

Although conjoint analysis has been used to study a number of topics in IPE, 82 to our knowledge, our experiment is the first to use a conjoint design to study the flow of capital. In our conjoint experiment, respondents were asked to evaluate transactions in which a foreign

⁷⁸ Appendix Part 1 provides information on subject recruitment and Part 2 reports the respondents' demographic characteristics.

⁷⁹ Hainmueller, Hopkins, and Yamamoto 2014.

⁸⁰ Hainmueller, Hopkins, and Yamamoto 2014.

⁸¹ Hainmueller, Hangartner, and Yamamoto 2015.

⁸² For example, conjoint experiments have been used to study the factors that determine individual preferences on potential trade agreements (Strezhnez 2013; Umaña, Bernhauer, and Spilker 2015); the determinants of support for expanding immigration (Hainmueller and Hopkins 2015); the types of countries to which people prefer to send foreign aid (Hansen et al. 2014); and support for global climate change agreements (Bechtel and Scheve 2013).

 TABLE 1
 Treatment Options (as Presented to US Respondents)

Treatment	Options
Ownership	• privately owned
	• government owned
Country (*)	• a foreign country
	 a country that is a security threat to the United States
	 a country that is an economic competitor and security threat to the United States
	 a country that is an economic competitor to the United States
	a democratic country
	a non-democratic country
	• China
	• Japan
	Saudi Arabia
National Security (*)	• low
	• high
Firm Size	 small company based in your area
	 national Fortune 500 company
Economic Distress	 lower rates of unemployment
	 higher rates of unemployment
Reciprocity	 no restrictions on American companies acquiring corporations a number of restrictions on American companies acquiring corporations an absolute prohibition on American companies acquiring corporations signed a treaty that allows American companies to acquire corporations

^{*}Indicates that this treatment was not presented to respondents in China.

firm is proposing to buy a domestic company.⁸³ We randomly varied features of each transaction related to the previously outlined hypotheses. More concretely, respondents in the United States were presented with the following vignette:

Company A is a company based in [Country Treatment] that is [Ownership Treatment]. Company A is currently attempting to acquire an American company in an industry that is considered to pose a [National Security Treatment] risk to national security. The American company is a [Firm Size Treatment]. The American company is in an industry that is experiencing [Economic Distress Treatment] than the American economy overall. The country that Company A is based in currently has [Reciprocity Treatment] in the same industry.

The text for the six bolded treatments was randomly and independently varied. The options for each of the six treatments are presented in Table 1. By randomly varying all of the options in Table 1, respondents in the United States were asked to evaluate a total of 576 different possible transactions.

After reading about the potential transaction, the respondents were asked whether their government should prevent the proposed acquisition. The respondents were only given two options to register their opinion: yes or no. By doing so, we used a ratings-based conjoint design.⁸⁴ as opposed to a choice-based conjoint design.⁸⁵ The respondents were then asked to

 $^{^{83}}$ Appendix Part 3 provides the wording of the conjoint experiment that we fielded to respondents in the United States and China.

⁸⁴ See, e.g., Huff and Kertzer 2017.

⁸⁵ See, e.g., Hainmueller and Hopkins 2015.

evaluate four more potential transactions, but each one presented the respondents with a different random set of treatments.⁸⁶

There are four features of the vignettes used in our conjoint experiment worth discussing. First, although some conjoint designs vary the order in which the treatments are presented, our design always presented the treatments in the same order. Using an invariant order has the advantage of allowing the vignette to take the form of a realistic paragraph and is consistent with several other recent articles that have used vignettes in conjunction with a conjoint design. Presenting treatments in a fixed order does, however, introduce an additional assumption into our research design: that the order of the attributes does not affect the results. It is thus possible that the ordering of the treatments biases our results and limits our ability to comparatively evaluate the effects of treatments.

Secondly, the question we asked after the vignette was framed negatively (that is, should the government *block* the proposed transaction). We chose this formulation because it represents the policy choice that officials, at least in the United States, face. The US default is that foreign acquisitions of American companies are allowed, but the Committee on Foreign Investment in the United States (CFIUS) process allows the government to block transactions that pose a national security risk. The implication is that policy leaders are likely to be focused on when citizens want a transaction blocked, not when they want it approved. A concern with this decision is that the negative framing may prime respondents to be less supportive of transactions. That said, we do not believe this causes a substantial problem for our research for two reasons: we are interested in the relative effects of treatments (not absolute levels of support for foreign transactions) and we conducted two additional experiments that use a neutral framing.

Thirdly, although we varied six features of the transactions in the survey fielded in the United States, we were only able to vary four features in the survey fielded in China. We intentionally designed the surveys to be comparable, but shortly before our survey launched in China we were denied legal approval to ask Chinese respondents questions that highlighted rivalries with foreign countries or national security concerns. Given this constraint, Chinese respondents were given an amended version of the vignette that did not contain the **Country Treatment** or **National Security Treatment**.

Fourthly, there are several aspects of the wording of our vignette that may bias or limit the generalizability of our results. For example, our **Country Treatment** included types of countries – for example, a 'democratic country' – as well as three specific countries that have been the subject of specific hostility to foreign investments in the United States: China, Japan and Saudi Arabia. We did not, however, include specific countries from which respondents may respond favorably to foreign investment. Our results thus do not allow us to predict how respondents may have reacted to countries that may have been viewed more favorably. To put it another way, the 'context' of our vignette likely moderates the effect of reciprocity, and since we only asked about reciprocity in specific contexts and not the universe of possible cases, drawing broad generalizations from our findings may be inappropriate.

For our **National Security Treatment**, we varied whether the company is in an industry that 'poses' a high or low risk to national security. This was because specific industries are subject to

⁸⁶ Appendix Part 7 presents the results of our experiment when only analyzing the results of the first vignette that each respondent evaluated.

⁸⁷ E.g., Carnes and Lupu 2016; Hainmueller, Hangartner, and Yamamoto 2015; Huff and Kertzer 2017.

⁸⁸ Zaring 2010.

⁸⁹ In practice, transactions may be blocked for other reasons and simply justified on national security grounds (Graham and Marchick 2006).

greater scrutiny during the CFIUS review process based on their relevance to national security. A more natural way to word this treatment, however, may have been how 'relevant' the industry is to national security. Phrasing the treatment in terms of risk may have thus have created confusion that biased the results for this treatment.

Finally, our **Firm Size Treatment** varied whether the company was 'a small company based in your area' or a 'national Fortune 500 company'. Although it reduced the total number of treatments to combine the geographic reach and size of the company, confounding these variables makes it impossible to disentangle their effects.

Results

Figure 1 presents the results for the respondents in the United States. The dots are point estimates, and the lines are 95 per cent confidence intervals of the influence that each attribute has on the probability that respondents would support the government blocking a proposed foreign acquisition of an American company. The options listed first for each treatment are baseline categories that serve as the benchmark for our estimates, and thus they do not have a point estimate or confidence interval. For example, the baseline for the Country Treatment is a 'foreign country'. Figure 1 thus shows that when a firm is from 'a country [that] is a security threat to the United States', respondents are 11 percentage points more likely to support the government blocking the acquisition than when the firm is from a 'foreign country'.

Figure 1 reveals that levels of reciprocal market access in a foreign firm's home country have a substantial impact on support for blocking an acquisition. Compared to a baseline of no restrictions, opposition increases by 11 percentage points when the foreign firm's home country has 'a number of restrictions' on American firms acquiring their companies and by 16 percentage points when the home country has 'an absolute prohibition' on American firms acquiring their companies. Interestingly, although market access restrictions substantially increased opposition, support only increased by 1 percentage point when the foreign firm's home country had signed a treaty permitting American companies to acquire their companies.

Figure 1 also confirms prior research suggesting that the characteristics of the country of origin have a substantial effect on opposition to foreign investment. Our results suggest that respondents are 11 percentage points more likely to oppose an acquisition by firms from countries described as security threats to the United States and 15 percentage points more likely to oppose an acquisition by a firm from a country that is both a security and economic threat. Interestingly, firms that are from countries that are just economic threats – and not security threats – only increased opposition over the baseline by 4 percentage points. Additionally, support increases by 8 percentage points when the foreign firm is from a democratic country and decreases by 4 percentage points when the foreign firm is from a non-democratic country.

In addition to testing types of countries, we also asked about three specific countries: China, Japan and Saudi Arabia. As previously noted, we selected these countries because proposed acquisitions of American companies by firms from these countries have generated controversy

⁹⁰ Appendix Part 6 presents all of our results in tables.

⁹¹ The analysis of our conjoint experiment follows the approach suggested by Hainmueller, Hopkins and Yamamoto (2014). They demonstrate that, since the attributes are randomly assigned in a conjoint analysis, it is possible to compare the relative importance of a given attribute with another given attribute by comparing their means. This quantity of interest – known as the average marginal component effects – can be non-parametrically identified when the attributes are independently randomized and the outcome of interest is binary. Both of those requirements are true of our experimental design.

⁹² Jensen and Lindstädt 2013.

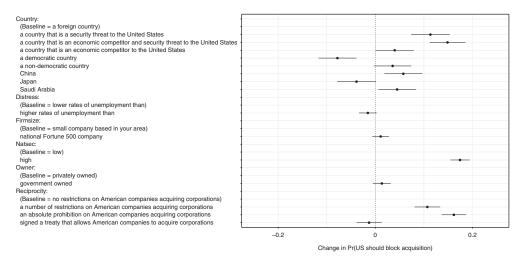


Fig. 1. Primary experiment results - US respondents

Note: Figure 1 plots the average marginal component effect relative to baseline conditions for each treatment condition. Standard errors clustered at the individual level. Horizontal lines indicate 95 per cent confidence intervals.

in the United States, and these three countries have all been the subject of previous survey research. Respondents in our sample were 6 percentage points more likely to oppose an acquisition by firms from China, 4 percentage points less likely to oppose an acquisition by firms from Japan, and 5 percentage points more likely to oppose an acquisition by firms from Saudi Arabia. Our results are consistent with previous research suggesting that Americans are more opposed to investments from China and Saudi Arabia than generic 'foreign countries', but more receptive to investments from Japan.⁹³

Figure 1 also suggests that the ownership of the foreign firm has minimal impact on support for blocking potential acquisitions. Opposition only increases by 1 percentage point when the foreign firm is government owned compared to privately owned firms. Unlike the ownership of the foreign firm, the national security risk of the industry being targeted had a large effect: opposition increased by 17 percentage points when the targeted companies are in industries with a high national security risk compared to industries where the national security risk was low.

In contrast to the large effect of the national security treatment, the two treatments that are proxies for the economic impact of the transaction had relatively small effects. Opposition only increased by 1 percentage point when the foreign firm targeted a company that is a national Fortune 500 company compared to small, local companies. Additionally, support increased by 2 percentage points when the foreign firm targeted companies in industries with unemployment rates above the national average compared to those in industries with unemployment rates below the national average.

Figure 2 presents the results from the respondents in China. For the reciprocity treatment, the Chinese respondents reacted comparably to American respondents. For the Chinese respondents, opposition increased by 8 percentage points when the foreign firm's home country has 'a number of restrictions' on Chinese firms acquiring their companies and by 19 percentage points when the home country has 'an absolute prohibition' on Chinese firms

⁹³ Jensen and Lindstädt 2013.

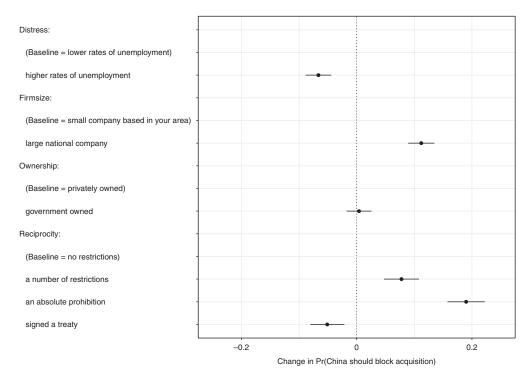


Fig. 2. Primary experiment results – Chinese respondents

Note: Figure 2 plots the average marginal component effect relative to baseline conditions for each treatment condition. Standard errors clustered at the individual level. Horizontal lines indicate 95 per cent confidence intervals.

acquiring their companies. As with the American respondents, opposition decreased by 5 percentage points when the foreign firm's home country had signed a treaty providing Chinese companies the ability to acquire their companies. These results indicate that reciprocity is a major concern for both American and Chinese respondents.

The results for the Ownership treatment were also similar to the American sample: whether the foreign firm was privately or government owned had little impact on levels of support. In contrast, the size of the firm being targeted did impact the levels of opposition. Opposition increased by 11 percentage points when the foreign firm targeted a large national company compared to a small, local company. Finally, the Chinese respondents' support increased by 7 percentage points when the foreign firm targeted a company in an industry with high rates of unemployment compared to companies in industries with low unemployment.

ADDITIONAL EXPERIMENTS

Secondary Experiment: Effect of Changes in Foreign Governments' Policies

Our primary experiment revealed that reciprocity had a strong effect on public opposition to the acquisition of domestic firms. A complete lack of reciprocity increased opposition by 16 percentage points for American respondents and by 19 percentage points for Chinese respondents. However, the results also revealed that a positive reciprocal investment policy – signing a treaty to eliminate barriers – only increased support for acquisitions

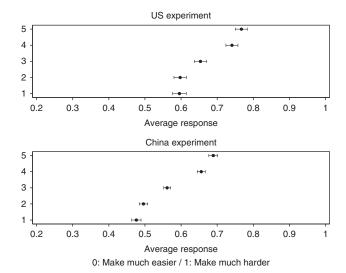


Fig. 3. Secondary experiment results – US and Chinese respondents

Note: Figure 3 plots answers to the reciprocity follow up experiment for US and Chinese respondents. Subjects are told that a country has recently made some change to their policy (different horizontal lines) for how easy it is for a foreign firm to buy a domestic firm, ranging from (1) 'much harder' to (5) 'much easier'. What should the response of their own country be? Horizontal lines indicate 95 per cent confidence intervals.

by 1 percentage point for American respondents and by 5 percentage points for Chinese respondents.

Because we were interested in the relationship between positive and negative reciprocity, our survey also included a secondary experiment focused solely on this relationship. We included this experiment because our conjoint analysis tested the effect of reciprocity on respondents' support for blocking a specific transaction involving a single firm, but we also wanted to measure the effect of reciprocity on levels of support for broader restrictions on foreign acquisitions. We also wanted to frame government decisions in an active way; that is, saying that the foreign government had recently increased (or decreased) restrictions on investment.

In the secondary experiment, respondents were told that their country is considering changing its policies on the purchase of domestic companies by foreign firms. ⁹⁴ The respondents were then told that a foreign country has recently made one of five changes in its policies towards acquisitions of their companies. Specifically, the respondents were randomly told that the foreign government had made it either: (1) 'much harder', (2) 'somewhat harder', (3) 'no change in its process', (4) 'somewhat easer' or (5) 'much easier' for US (Chinese) companies to buy companies in their country. The respondents were then asked whether the United States (China) should make it harder or easier for companies from that foreign country to acquire domestic companies.

The top panel of Figure 3 presents the results for American respondents and the bottom panel presents the results for Chinese respondents. Each horizontal line represents a different level of restriction that respondents were told the foreign country had recently implemented. The x-axis places responses on a scale from whether respondents thought it should be 'much easier' (set at 0) or 'much harder' (set at 1) for foreign companies to buy domestic companies. The dots

⁹⁴ Appendix Part 4 provides the wording of this experiment.

represent the mean responses and the lines represent the 95 per cent confidence intervals for each treatment.

Changes in reciprocal market access had a significant impact on how open American respondents thought the United States should be to foreign investment. When a foreign country has made it much harder for American companies to acquire their domestic firms, the mean response was 0.77. On the other end of the spectrum, even when the foreign country has made it 'somewhat easier' or 'much easier' for American firms to acquire their companies, American respondents were still more supportive of restricting access than increasing it. Specifically, both treatments had mean responses of 0.60. Further, the deviation from the baseline of no change (0.65) was smaller in the case of positive changes versus negative changes, but the difference does not reach conventional levels of statistical significance (p=0.10).

Changes in reciprocal market access also had a significant impact on how open Chinese respondents thought China should be to foreign investment. The mean response was 0.69 when the foreign country made it 'much harder' and 0.48 when the foreign country made it 'much easier'. The deviation from the baseline of no change (0.56) was smaller in the case of positive changes versus negative changes, but the difference does not reach conventional levels of statistical significance (p = 0.19).

There are two things worth noting about these results. First, these results provide some suggestive evidence that positive reciprocity may be weaker than negative reciprocity, but the results for both American and Chinese respondents failed to reach statistical significance at conventional levels. Secondly, for all five treatments, Chinese respondents were less supportive of increasing investment restrictions than the American respondents. This finding could be a result of differences in our samples, Chinese respondents being more open to foreign investment than Americans generally, or respondents' views being influenced by the very different absolute levels of restrictions currently in place in the United States and China.

Follow-up Experiment: Positive and Negative Reciprocity

The secondary experiment only informed respondents about recent changes in another country's level of openness to foreign investments; it did not tell them about the other country's absolute level of openness to foreign investments. It is thus possible that the results are driven by beliefs about absolute levels of market access. For example, if American respondents believed that US investment policies were already dramatically more open than China's, Americans may consequently not feel the need to make the United States more open to foreign investment in response to China opening its markets. In other words, beliefs about the absolute level of market access may influence willingness to punish negative policy changes or reward positive policy changes.

Given this concern, we conducted a follow-up experiment designed to manipulate changes in market access and absolute levels of market access. The experiment was fielded in June 2015 to 838 respondents in the United States recruited through Amazon's Mechanical Turk (mTurk) service. We elected to field our experiment through mTurk because it offers the practical advantage of being dramatically cheaper than recruiting respondents through traditional firms, but research has suggested that mTurk still produces reliable results, 95 and mTurk has been widely used by political scientists to recruit respondents generally. 96 As in our case, it has also been used to recruit respondents for follow-up experiments conducted after using traditional

⁹⁵ Berinsky, Huber, and Lenz 2012.

⁹⁶ E.g., Hainmueller, Hopkins, and Yamamoto 2014; Huff and Kertzer 2017; Rho and Tomz 2017.

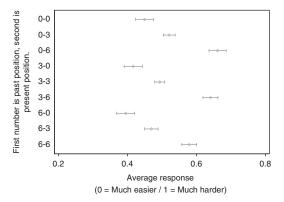


Fig. 4. Follow-up experiment results – baseline

Note: Figure 4 plots the baseline results of the reciprocity follow-up experiment. Preferred US position
(x-axis) versus other country past and present position (y-axis, 0 (no restrictions)) to 10 (complete restrictions)). Horizontal lines indicate 95 per cent confidence intervals.

firms for primary experiments. 97 The trade-off is that mTurk samples are less likely to be representative of the general population than those recruited by traditional firms, which potentially limits the generalizability of the results. 98

In our follow-up experiment, respondents were told that '[o]n a scale of 0 to 10, where 0 is no restrictions and 10 is an absolute ban on foreign ownership, in the past, Country A has had a score of [Past Score Treatment] for the ability of US companies to buy companies in Country A. Today this country is now a [Present Score Treatment]'. 99 For both the Past Score Treatment and Present Score Treatment, respondents were randomly told that the levels were 0, 3 or 6. We thus had nine total treatment conditions. We then told the respondents that the United States is currently a 3 on this scale and asked the respondents whether the United States should make it easier or harder for companies from Country A to buy American companies. 100

Figure 4 presents the baseline results of this experiment. The horizontal axis runs from 0 (make much harder) to 1 (make much easier) and the vertical axis has each of the possible treatment conditions. Each condition first lists the Past Score and then the Present Score. For example, '3–6' means the respondents were told that the country previously had a score of '3' but now has a score of '6' (in other words, the country had increased restrictions on foreign investments).

There are two findings worth noting in Figure 4. First, when the other country was at the same level as the United States in both the past and present ('3–3'), the mean response was that the United States should not change its current policy. To be exact, the mean response for the '3–3' treatment was 0.49. Secondly, respondents were most likely to favor making it much

⁹⁷ E.g., Hainmueller and Hopkins 2015; Tomz and Weeks 2013.

⁹⁸ For example, our mTurk sample is younger and more educated than our representative sample recruited by SSI. Appendix Parts 1 and 2 provide information on the recruitment and demographic characteristics of our mTurk sample.

⁹⁹ Appendix Part 5 provides the wording of this experiment.

To alleviate concerns that this vignette might confuse respondents, we administered a comprehension quiz about the meaning of the scores to the respondents before they completed the experiment; 85 per cent answered correctly. We then provided an additional explanation to anyone who answered incorrectly. Appendix Part 8 breaks down the results of Figure 4 by respondents who did and did not answer correctly.

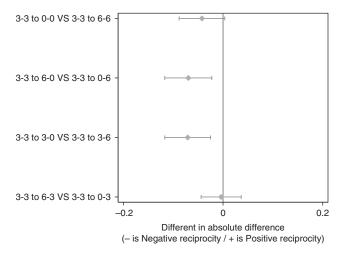


Fig. 5. Follow-up experiment results – negative vs. positive reciprocity

Note: difference in absolute deviations from baseline position of country at 3-3. Positive values indicate that the magnitude of change was greater in responding to positive changes by a country (positive reciprocity larger). Negative values indicate that the magnitude of change was greater in responding to negative changes by a country (negative reciprocity larger).

easier for foreign firms to buy US companies when the other country had the most open score ('0') in the present treatment. The respondents were most likely to favor making it much harder for foreign firms to buy US companies when the other country had the least open score ('6') in the present treatment.

Although these results are informative, our goal with this experiment was to test the relationship between positive and negative reciprocity while simultaneously manipulating changes in market access and absolute levels of market access. Specifically, this experiment was designed to test the difference between positive and negative reciprocity by comparing responses for pairs of treatments that meet two criteria: (a) the size of movement between the past and present treatments is the same and (b) they are now equidistant from the US position of '3'. There are four pairs of treatments that meet these criteria: (1) '0–0' & '6–6'; (2) '6–0' & '0–6'; (3) '3–0' & '3–6'; and (4) '6–3' & '0–3'. For example, when we compare '6–0' to '0–6', both moved by '6' and both countries now have policies that are equidistant from '3'. If negative and positive reciprocity were equally strong, then these two treatments would produce an average response that was the same distance from the baseline treatment of '3–3'. If negative reciprocity has a larger effect, however, then '0-6' would have a treatment effect that is a greater distance from the baseline of '3–3' than '6–0'.

To formally test this, we calculated a set of differences utilizing the '3–3' treatment as a baseline. We estimated a regression model with all the treatment conditions as independent variables, clustered the standard errors by respondent, and then differenced the coefficients appropriately. This produces the 'difference-in-absolute differences' between the four matched pairs, whereby a negative value indicates that negative reciprocity had a larger treatment effect and a positive value indicates that positive reciprocity had a larger treatment effect.

Figure 5 presents these results. Each line represents one of the four matched pairs. To read Figure 5, take the matched pair of '0-0' & '6-6' that is presented in the first line. The baseline '3-3' treatment had an average response of 0.49. The '0-0' treatment – which asked

respondents to consider a country that was **more** open to foreign investments than the United States – had an average response of 0.45. The absolute value of the distance between the '0–0' treatment and the baseline '3–3' treatment was thus 0.04.

In contrast, the '6-6' treatment – which asked respondents to consider a country that was **less** open to foreign investments than the United States – had an average response of 0.58. The absolute value of the distance between the '6-6' treatment and the baseline '3-3' treatment was 0.09. When this value (0.09) is subtracted from the value for its matched pair (0.04), the result is –0.05. This is the result reported in the first line of Figure 5. In other words, for this matched pair, there is a bigger effect for the negative reciprocity treatment than for the positive reciprocity treatment. This difference, however, falls just short of statistical significance at the 0.05 level.

Figure 5 shows that for all four matched pairs, the effect of the negative reciprocity treatment is larger than for the matched positive reciprocity treatment. The effect is statistically significant at the 0.05 level for two of the pairs and at the 0.1 level for three of the pairs. The effect is not statistically significant for the fourth pair ('6–3' to '0–3'). But it is worth noting that this is the only pair in which the foreign country ends with the same policy as the United States ('3'), and perhaps unsurprisingly, the respondents simply answered that the United States should not change its policy. Taken together, these results provide evidence suggesting that many people more readily support punishing other countries for bad behavior than rewarding them for good behavior.

CONCLUSION

Our results suggest that reciprocity has an influence on opposition to foreign acquisitions of domestic companies. When a foreign firm's home country restricts investments from the respondent's country, the respondents are more likely to oppose potential transactions. This result is consistent with findings that fairness and reciprocity are important drivers of attitudes about foreign affairs generally, ¹⁰¹ and findings that reciprocity is an important driver of public opinion about specific areas of international relations. ¹⁰²

We also found some suggestive evidence that the effect of positive reciprocity may be weaker than that of negative reciprocity. Simply put, the public may want their government to block investments from countries that restrict FDI flows, but may be less likely to support easing restrictions on firms from countries with few limitations on foreign investments. This finding, although inconclusive, is consistent with findings from experiments in psychology and economics about individual responses to negative and positive reciprocity. It is also consistent with the fact that there have been calls in the United States to restrict investments from countries that do not provide access to American firms, but we are unaware of parallel proposals to provide additional market access to countries that have fewer market restrictions than the United States. In the United States.

Before continuing, it is important to acknowledge that although our experiments suggest that reciprocity has an influence on public opinion on FDI, they do not demonstrate *why* reciprocity might affect opinion. It is possible that individuals care about reciprocity because they believe that it will induce co-operative behavior from other countries, or because believe fairness norms are important. Relatedly, it may simply be the case that FDI is a 'hard' issue for the public to

¹⁰¹ E.g., Brewer et al. 2004; Kertzer et al. 2014; Kertzer and Rathbun 2015.

¹⁰² E.g., Chilton 2015; Tingley and Tomz 2014.

¹⁰³ Fehr and Gächter 2000.

¹⁰⁴ Graham and Krugman 1995, 157.

process, ¹⁰⁵ and reciprocity may thus be an appealing heuristic because it provides an intuitive answer to a hard question. Future research will be required to adjudicate between these possible explanations.

There are four main caveats to our results that should be noted. First, the effect of reciprocity on attitudes towards FDI may be particularly strong in the United States and China. Both countries are major sources of outward FDI as well as leading destinations for inward FDI. This may lead respondents in these countries to care more about reciprocal market access than respondents would in countries with less outward FDI. Secondly, we focused on M&As and not Greenfield investments, in part because we believed M&As would produce stronger public reactions, so reciprocal access for other forms of FDI may produce weaker responses. Thirdly, our survey experiments asked respondents for their opinions on individual transactions, and as a result they may not have fully captured the temporal aspects of reciprocity. Future research is needed to determine whether repeated FDI interactions attenuate the effect of reciprocity was an important determinant of public opposition. Fourthly, although we found that reciprocity was an important determinant of public opposition to proposed foreign investments, this does not mean that these views would necessarily drive changes in actual policy. By showing that reciprocity can change public opinion, our results provide evidence for one step in a possible causal chain – they do not prove every link. 106

With those caveats in mind, we believe our results make an important contribution to our understanding of what influences public opinion on both foreign investment specifically and IPE more generally. Our results indicate that public attitudes change based on the policies that other countries adopt towards FDI. As previously noted, prior scholarship has focused on explaining attitudes towards IPE in economic and sociological terms, while largely ignoring public attitudes towards other countries' behavior. Our results suggest that there are limits to theories seeking to explain attitudes towards global economic integration exclusively in terms of domestic consequences or individual respondents' characteristics. Our findings also highlight the need for further inquiry. How much weight do individuals evaluating foreign investments place on domestic consequences – like the effects on the economy or national security – compared to concerns like reciprocity? How does the preference for reciprocity translate into policy? Can policy instruments that try to ensure liberalization – like multilateral and bilateral treaties – help constrain countries? We leave all of these questions unanswered. But without answering them, it may be impossible to understand the wave of support for reversing economic integration that is sweeping the globe.

REFERENCES

Aitken, Brian J., and Ann E. Harrison. 1999. Do Domestic Firms Benefit from Direct Foreign Investment? Evidence from Venezuela. *American Economic Review* 89 (3):605–18.

Axelrod, Robert. 1984. The Evolution of Cooperation. New York: Basic Books.

¹⁰⁵ Carmines and Stimson 1980.

As previously noted, there is research suggesting that public opinion is an important driver of globalization policy (Kono 2008; Scheve and Slaughter 2007). Of course, public opinion on FDI restrictions may be more likely to translate into policy changes in a democratic country like the United States than in an autocratic country like China. That said, although Chinese leaders do not have to respond to electoral concerns, research has suggested that mass opinion in China does influence the policies that the ruling coalition adopts (Chen Weiss 2013).

¹⁰⁷ Hellwig 2014. Of course, there are exceptions (e.g., Bechtel and Scheve 2013).

- Bagwell, Kyle, and Robert W. Staiger. 2002. The Economics of the World Trading System. Cambridge, MA: MIT Press.
- Bechtel, Michael M., and Kenneth F. Scheve. 2013. Mass Support for Global Climate Agreements Depends on Institutional Design. *Proceedings of the National Academy of Sciences* 110 (34): 13763–68.
- Beinhocker, Eric. 2016. The Psychology of Voting to Leave the EU. The Atlantic, 26 June. Available from http://www.theatlantic.com/politics/archive/2016/06/brexit-voters-self-interest/489350.
- Berinsky, Adam J., Gregory A. Huber, and Gabriel S. Lenz. 2012. Evaluating Online Labor Markets for Experimental Research: Amazon.com's Mechanical Turk. *Political Analysis* 20 (3):351–68.
- Blomström, Magnus, Gunnar Fors, and Robert E. Lipsey. 1997. Foreign Direct Investment and Employment: Home Country Experience in the United States and Sweden. *Economic Journal* 107 (445):1787–97.
- Bornschier, Volker, Christopher Chase-Dunn, and Richard Rubinson. 1978. Cross-National Evidence of the Effects of Foreign Investment and Aid on Economic Growth and Inequality: A Survey of Findings and a Reanalysis. *American Journal of Sociology* 84 (3):651–83.
- Brewer, Paul R., Kimberly Gross, Sean Aday, and Lars Willnat. 2004. International Trust and Public Opinion About World Affairs. *American Journal of Political Science* 48 (1):93–109.
- Büthe, Tim, and Helen V. Milner. 2008. The Politics of Foreign Direct Investment into Developing Countries: Increasing FDI through International Trade Agreements? *American Journal of Political Science* 52 (4):741–62.
- Carmines, Edward G., and James A. Stimson. 1980. The Two Faces of Issue Voting. *American Political Science Review* 74 (1):78–91.
- Carnes, Nicholas, and Noam Lupu. 2016. Do Voters Dislike Working-Class Candidates? Voter Biases and the Descriptive Underrepresentation of the Working Class. American Political Science Review 110 (4):832–44.
- Chen Weiss, Jessica. 2013. Authoritarian Signaling, Mass Audiences, and Nationalist Protest in China. *International Organization* 67 (1):1–35.
- Chilton, Adam. 2015. The Laws of War and Public Opinion: An Experimental Study. Journal of Institutional and Theoretical Economics 171 (1):181–201.
- Chilton, Adam S., Helen V. Milner, and Dustin Tingley. 2017. Replication Data for: Reciprocity and Public Oposition to Foreign Direct Investment. doi.org/10.7910/DVN/NN9KZT, Harvard Dataverse, V1.
- Citrin, Jack, Donald P. Green, Christopher Muste, and Cara Wong. 1997. Public Opinion Toward Immigration Reform: The Role of Economic Motivations. *Journal of Politics* 59 (3):858–81.
- Crystal, Jonathan. 1998. A New Kind of Competition: How American Producers Respond to Incoming Foreign Direct Investment. *International Studies Quarterly* 42 (3):513–43.
- ——. 2003. Unwanted Company: Foreign Investment in American Industries. Ithaca, NY: Cornell University Press.
- Dixon, William J. 1986. Reciprocity in United States-Soviet Relations: Multiple Symmetry or Issue Linkage. *American Journal of Political Science* 30 (2):421–45.
- Dollar, David. 2016. China as a Global Investor. Washington, DC: Brookings Institution.
- Fehr, Ernst, and Simon Gächter. 2000. Fairness and Retaliation: The Economics of Reciprocity. *Journal of Economic Perspectives* 14 (3):159–81.
- Feldman, Mark. 2015. China's Outbound Foreign Direct Investment: The U.S. Experience. Working Paper, Peking University School of Transnational Law. Available from http://papers.ssrn.com/sol3/papers.cfm?abstract_id=2481442, accessed 5 March 2015.
- Gilligan, Michael J. 1997. Empowering Exporters: Reciprocity, Delegation, and Collective Action in Twentieth Century Trade Policy. Ann Arbor: University of Michigan Press.
- Goldstein, Joshua S., and John R. Freeman. 1990. *Three-Way Street: Strategic Reciprocity in World Politics*. Chicago, IL: University of Chicago Press.

- Goldstein, Joshua S., and John C. Pevehouse. 1997. Reciprocity, Bullying, and International Cooperation: Time-series Analysis of the Bosnia. *American Political Science Review* 91 (3): 515–29.
- Goldstein, Joshua S., Jon C. Pevehouse, Deborah J. Gerner, and Shibley Telhami. 2001. Reciprocity, Triangularity, and Cooperation in the Middle East, 1979–97. *Journal of Conflict Resolution* 45 (5):594–620.
- Graham, Edward M., and David M. Marchick. 2006. US National Security and Foreign Direct Investment. Washington, DC: Institute for International Economics.
- Graham, Edward M., and Paul R. Krugman. 1995. Foreign Direct Investment in the United States, 3rd Edition, Washington, DC: Institute for International Economics.
- Hellwig, Timothy. 2014. Balancing Demands: The World Economy and the Composition of Policy Preferences. *Journal of Politics* 76 (1):1–14.
- Hainmueller, Jens, and Daniel J. Hopkins. 2015. The Hidden American Immigration Consensus: A Conjoint Analysis of Attitudes toward Immigration. *American Journal of Political Science* 59 (3):539–48.
- Hainmueller, Jens, Daniel J. Hopkins, and Teppei Yamamoto. 2014. Causal Inference in Conjoint Analysis: Understanding Multidimensional Choices via Stated Preference Experiments. *Political Analysis* 22 (1):1–30.
- Hainmueller, Jens, Dominik Hangartner, and Teppei Yamamoto. 2015. Validating Vignette and Conjoint Survey Experiments against Real-world Behavior. Proceedings of the National Academy of Sciences 112 (8):2395–2400.
- Hainmueller, Jens, and Michael J. Hiscox. 2006. Learning to Love Globalization: Evidence and Individual Attitudes Towards International Trade. *International Organization* 60 (2):469–98.
- ——. 2010. Attitudes Toward Highly Skilled and Low-Skilled Immigration: Evidence from a Survey Experiment. American Political Science Review 104 (1):61–84.
- Hansen, Paul, Nicole Kergozou, Stephen Knowles, and Paul Thorsnes. 2014. Developing Countries in Need: Which Characteristics Appeal Most to People when Donating Money? *Journal of Development Studies* 50 (11):1494–1509.
- Hao, Zhang. 2015. China, U.S. Basically Complete Text Negotiation on BIT. CCTV English, 7 March. Available from http://english.cntv.cn/2015/03/07/ARTI1425702181693467.shtml.
- Huff, Connor, and Joshua D. Kertzer. 2017. How the Public Defines Terrorism. American Journal of Political Science, doi: 10.1111/ajps.12329.
- Jackman, Robert W. 1982. Dependence on Foreign Investment and Economic Growth in the Third World. World Politics 34 (2):175–96.
- Jensen, Nathan M. 2003. Democratic Governance and Multinational Corporations: Political Regimes and Inflows of Foreign Direct Investment. *International Organization* 57 (3):587–616.
- 2008. Nation-states and the Multinational Corporation: A Political Economy of Foreign Direct Investment. Princeton, NJ: Princeton University Press.
- Jensen, Nathan M., Edmund Malesky, Marina Medina, and Ugur Ozdemir. 2014. Pass the Bucks: Credit, Blame, and Global Competition for Investment. *International Studies Quarterly* 58 (3): 433–47.
- Jensen, Nathan M., and Mi Jeong Shin. 2014. Globalization and Domestic Trade Policy Preferences: Foreign Frames and Mass Support for Agricultural Subsidies. *International Interactions* 30 (3): 305–24.
- Jensen, Nathan M., and René Lindstädt. 2013. Globalization with Whom: Context-Dependent Foreign Direct Investment Preferences. Working Paper.
- Kang, C.S. Eliot. 1997. U.S. Politics and Greater Regulation of Inward Foreign Direct Investment. *International Organization* 51 (2):301–33.
- Kaya, Ayse, and James T. Walker. 2012. The Legitimacy of Foreign Investors: Individual Attitudes toward the Impact of Multinational Enterprises. *Multinational Business Review* 20 (3):266–95.
- Keohane, Robert O. 1984. After Hegemony: Cooperation and Discord in the World Political Economy. Princeton, NJ: Princeton University Press.

- —. 1986. Reciprocity in International Relations. *International Organization* 40 (1):1–27.
- Kertzer, Joshua D., and Brian C. Rathbun. 2015. Fair is Fair: Social Preferences and Reciprocity in International Politics. *World Politics* 67 (4):613–55.
- Kertzer, Joshua D., Kathleen E. Powers, Brian C. Rathbun, and Ravi Iyer. 2014. Moral Support: How Moral Values Shape Foreign Policy Attitudes. *Journal of Politics* 76 (3):825–40.
- Kono, Daniel Y. 2008. Does Public Opinion Affect Trade Policy? *Business and Politics* 10 (2): 1–19.
- Koremenos, Barbara, Charles Lipson, and Duncan Snidal. 2001. The Rational Design of International Institutions. *International Organization* 55 (4):761–99.
- Krugman, Paul R. 1994. Competitiveness: A Dangerous Obsession. Foreign Affairs 73 (2):28-44.
- Li, Quan, and Adam Resnick. 2003. Reversal of Fortunes: Democratic Institutions and Foreign Direct Investment to Developing Countries. *International Organization* 57 (1):175–211.
- Li, Quan, and Tatiana Vashchilko. 2010. Dyadic Military Conflict, Security Alliances, and Bilateral FDI Flows. Journal of International Business Studies 41 (5):765–82.
- Linsi, Lukas. 2016. How the Beast Became a Beauty: The Social Construction of the Economic Meaning of Inward Foreign Direct Investments in Advanced Economies, 1960–2007. PhD dissertation, London School of Economics.
- Lü, Xiaobo, Kenneth Scheve, and Matthew J. Slaughter. 2012. Inequity Aversion and the International Distribution of Trade Protection. American Journal of Political Science 56 (3):638–54.
- Mansfield, Edward D., and Diana C. Mutz. 2009. Support for Free Trade: Self-interest, Sociotropic Politics, and Out-Group Anxiety. *International Organization* 63 (3):425–57.
- Margalit, Yotam. 2012. Lost in Globalization: International Economic Integration and the Sources of Popular Discontent. *International Studies Quarterly* 56 (3):484–500.
- Meunier, Sophie. 2014. Beggars Can't be Choosers: The European Crisis and Chinese Direct Investment in the European Union. *Journal of European Integration* 36 (3):283–302.
- Milhaupt, Curtis J. 2008. Is the U.S. Ready for FDI from China? Lessons from Japan's Experience in the 1980s. *Investing in the United States: A Reference Series for Chinese Investors*. Available at http://ccsi.columbia.edu/files/2014/01/MilhauptFinalEnglish.pdf.
- Milner, Helen, and Dustin Tingley. 2013. Public Opinion and Foreign Aid: A Review Essay. *International Interactions* 39 (3):389–401.
- Moore, Will H., and David J. Lanoue. 2003. Domestic Politics and U.S. Foreign Policy: A Study of Cold War Conflict Behavior. *Journal of Politics* 65 (2):376–96.
- Morrow, James D. 2014. Order Within Anarchy: The Laws of War as an International Institution. New York: Cambridge University Press.
- Owen, Erica. 2013. Unionization and Restrictions on Foreign Direct Investment. *International Interactions* 39 (5):723–47.
- 2015. The Political Power of Organized Labor and the Politics of Foreign Direct Investment in Developed Democracies. *Comparative Political Studies* 48 (13):1746–80.
- Pandya, Sonal S. 2010. Labor Markets and the Demand for Foreign Direct Investment. *International Organization* 64 (3):389–409.
- 2014a. Trading Spaces: Foreign Direct Investment Regulation, 1970–2000. New York: Cambridge University Press.
- ——. 2014b. Democratization and Foreign Direct Investment Liberalization, 1970–2000. *International Studies Quarterly* 58 (3):475–88.
- 2016. Political Economy of Foreign Direct Investment: Globalized Production in the Twenty-First Century. Annual Review of Political Science 19:455–75.
- Pinto, Pablo M. 2013. Partisan Investment in the Global Economy: Why the Left Loves Foreign Direct Investment and FDI Loves the Left. New York: Cambridge University Press.
- Pinto, Pablo M., and Santiago M. Pinto. 2008. The Politics of Investment: Partisanship and the Sectoral Allocation of Foreign Direct Investment. *Economics & Politics* 20 (2):216–54.
- Prestowitz, Clyde V., Jr. 1988. Trading Places: How We Allowed Japan to Take the Lead. New York: Basic Books.

- Rabin, Matthew. 2002. A Perspective on Psychology and Economics. *European Economic Review* 46 (4):11–46.
- Rho, Sungmin, and Michael Tomz. 2017. Why Don't Trade Preferences Reflect Economic Self-Interest? *International Organization* 71 (S1):S85–S108.
- Richardson, Elliot L. 1989. United States Policy Toward Foreign Investment: We Can't Have It Both Ways. *American University International Law Review* 4 (2):281–317.
- Richardson, Neil R., Charles W. Kegley, and Ann C. Agnew. 1981. Symmetry and Reciprocity as Characteristics of Dyadic Foreign Policy Behavior. *Social Science Quarterly* 62 (1):128–38.
- Sauvant, Karl P., and Michael D. Nolan. 2015. China's Outward Foreign Direct Investment and International Investment Law. *Journal of International Economic Law* 18 (4):893–934.
- Scheve, Kenneth F., and Matthew J. Slaughter. 2001a. What Determines Individual Trade-Policy Preferences? *Journal of International Economics* 54 (2):267–92.
- ——. 2001b. Labor Market Competition and Individual Preferences Over Immigration Policy. Review of Economics and Statistics 83 (1):133–45.
- ——. 2004. Economic Insecurity and the Globalization of Production. American Journal of Political Science 48 (4):662–74.
- —. 2007. A New Deal for Globalization. Foreign Affairs (July/August 2007): 34–47.
- Strezhnev, Anton. 2013. The Effect of Trading Partner Democracy on Public Attitudes Toward PTAs. Working Paper (on file with authors).
- Tingley, Dustin, Chris Xu, Adam Chilton, and Helen Milner. 2015. The Political Economy of Inward FDI: Opposition to Chinese Mergers & Acquisitions. *Chinese Journal of International Politics* 8 (1): 27–57.
- Tingley, Dustin, and Michael Tomz. 2014. Conditional Cooperation and Climate Change. *Comparative Political Studies* 47 (3):344–68.
- Tomz, Michael R., and Jessica L. P. Weeks. 2013. Public Opinion and the Democratic Peace. American Political Science Review 107 (4):849–65.
- Umaña, Victor, Thomas Brenauer, and Gabriele Spilker. 2015. Natural Trading Partners? A Public Opinion Perspective on Preferential Trade Agreements. In *Trade Cooperation: The Purpose, Design and Effects of Preferential Trade Agreements*, edited by Andreas Dür and Manfred Elsig, 113–33. Cambridge, UK: Cambridge University Press.
- van Wyk, Koos, and Sarah Radloff. 1993. Symmetry and Reciprocity in South Africa's Foreign Policy. *Journal of Conflict Resolution* 37 (2):382–96.
- Ward, Michael D. 1981. Seasonality, Reaction, Expectation, Adaptation, and Memory in Cooperative and Conflictual Foreign Policy Behavior: A Research Note. *International Interactions* 8 (3):229–45.
- Zaring, David. 2010. CFIUS as a Congressional Notification Service. *Southern California Law Review* 83 (1):81–133.
- Zhu, Boliang. 2015. Attitudes toward Foreign Direct Investment: Evidence from China. Working Paper (unpublished and on file with the authors).